Product description



Bolt lock and latch lock in French style for wooden door lock $% \left\{ 1,2,...,n\right\}$

Single-End Electric Control Lock.can be opened by electrical devices by turning the knob or the key. Suitable for the right door. It is highly secured and theft proof.

c e r t **C E i M A** t i o n

Show product

properties

- 1. Uses a nice control system and automatically closes the door by induction
- 2. If the customer wants to replace the general electric lock, it is time-saving and convenient, since the hole of the installation lock is continuous
- 3. There is no directional restriction, left, right, inside and outside and other types of other directions No shock, automatic reset, low noise, low power and low demands on the door closer
- 4. Castle size: 130x98x41mm
- 5. With feedback signal and LED light
- 6. Operating voltage: 12 to 18V
- 7. Working current: 100mA

Detailed pictures, OEM / ODM available More details for front / back and accessories




Our electric lock has used the most advanced production capabilities and the best production technologies.

The lock can be opened by electrical devices by turning the knob or key. It is highly secured and theft proof. It can also be avoided that the lock is opened with other tools.

This lock can be used for the doors of residential buildings, in particular for the public door of the residence, government buildings, schools, hotels, factory warehouses etc. It is also compatible with the electric control door.

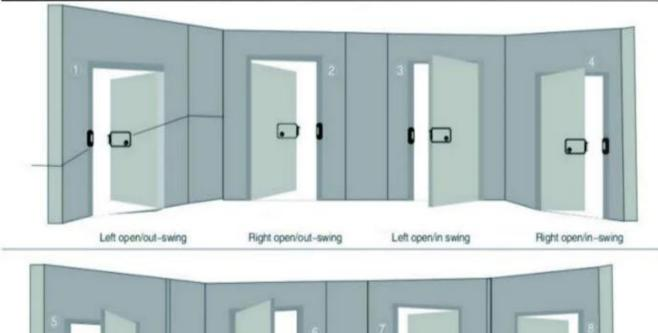
The coil in the lock is fireproof. If the device is turned on but the lock does not work, please check the installation or send it to the agent for repair.

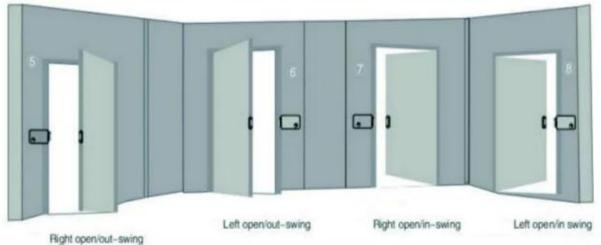
The internal structure of this lock has been improved, preventing the lock from opening by knocking. That makes you safer.



installation diagram

Electric control locks all kinds installation schematic diagram






Packaging & delivery

dispatch

We have strong cooperation with DHL, FEDEX, TNT, UPS, EMS, forwarder from SEA and By AIR You can also choose your own carrier.

packaging

Magnetic closure packing: 1 unit per box, 10 pieces per carton, Carton size: 26 * 26 * 10cm, gross weight: 46kg. 50 boxes per pallet











Intelligent Smart Lock (motor lock) Lock size: 125x98x36mm

ACM-Y091

Intelligent Smart Lock (motor lock) Lock size: 125x98x36mm

ACM-Y066

Intelligent Smart Lock (motor lock) Lock size: 130x98x41mm







Intelligent Smart Lock (motor lock) Lock size: 130x98x41mm

ACM-Y043

Intelligent Smart Lock (motor lock)

Lock size: 126x101x39mm

ACM-Y044

Intelligent Smart Lock (motor lock)

Lock size: 126x101x39mm







Intelligent Smart Lock Lock size: 148×107×35 mm

ACM-Y037

Intelligent Smart Lock Lock size: 125×98×36 mm

ACM-Y048

Intelligent Smart Lock Lock size: 140×116×55 mm

You may need







ACM-Y100S

Electric Bolt Lock (5PIN) Fail safe electric bolt with magnetic feature

ACM-Y130

Electric strike Lock (NC/NOOptional)

Lock Size: 110x28x31mm

Surface mounted magnetic lock (280kg/600lbs)

Our Service

- 1, Any inquires will be replied within 24 hours
- 2, Professional manufacturer and supplier, Welcome to visit our website and our factory
- 3, OEM/ODM Available
- 4, High quality, fashin desing, reasonable & competitive price, fast lead time
- 5, After-sale Service:
- 1), All products will have been strictly quality checked in house before packing
- 2), All products will be well packed before shipping
- 3), All our products have 2-3 year warranty if the damage is not caused by human
- 6, Faster delivery: Around 1~ 5 days for sample order, 7~30 days for bulk order
- 7, Payment: You can pay for the order via: T/T, Western Union, Paypal.
- 8, Shipping: We have strong cooperation with DHL, FEDEX, TNT, UPS, EMS, Forwarder by SEA and By AIR, You also can choose your own shipping forwarder.