Product Description



Intelligent Automatic Gate Opener 110v Garage Swing Door Openers With 90 Open Degree

- 1. An advanced and reliable microprocessor controller is applied.
- 2. Brushless motor with self-locking, a long life span, and energy conservation.
- 3. Opening & Closing Speed adjustable.
- 4. Automatic/Lock/One Way/Half-open/Hold-open status can be set by remote key.
- 5. Opening and closing smooth with low noise.
- 6. Safety interlock and electric lock function.
- 7. Support multiple access control systems and Fire Alarm System
- 8. Auto-Reverse

Products Feature

automatic door opener is low energy automatic with a swing door opener that is activated by push buttons. This system operates in

both automatic and manual modes, it makes the electronic door opener and closer highly adapts to voltage fluctuations between 110

or 220VAC ±10%, More energy-saving and durable than an ordinary single input voltage.

The simple yet secure system for areas such as offices, hospitals, elderly homes, banks, commercial locations, and much more.

It supports 2ways working mode:

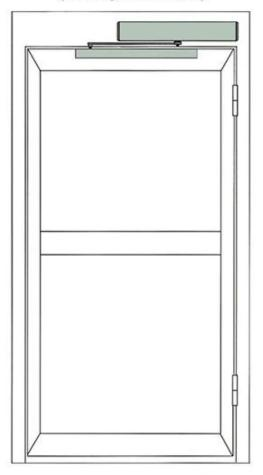
1. standalone access controller, connect it to power, power on, then we could open it by remote control and close it automatically

2. Connect it with RFID door access control systems, Enter by Face, RFID, Pincode or Finger, and exit Nontouch button.




— Installation mode —

Pull-arm mounting: Suitable for door wing opening inward (drive system inside)



Push Arm Installation: Suitable for door wing opening outward (drive system inside)















Dimensions(mm)



Pull arm









Quality Warranty

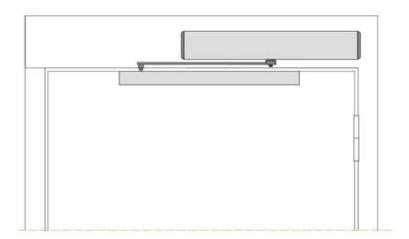
- Warranty Service will be honored if the damage is not caused by human, ACM Goldbridge provides 2 years warranty for relative products.
- On the contrary, ACM Goldbridge will cahrge extra if repair.
- More information, please browse our service center.

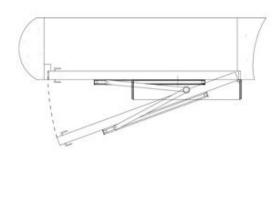
Instalation Diagram

Installation Example

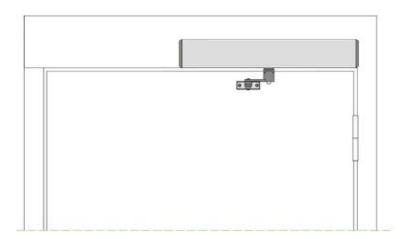
Installation example

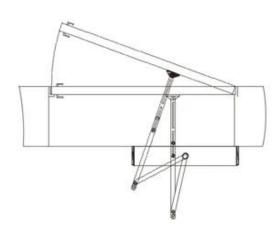
Pull-arm mounting: Suitable for door wing opening inward (drive system inside)





Push Arm Installation: Suitable for door wing opening outward (drive system inside)





Related Products

We are professional comprehensive security access control products supplier with 20 years experience, we make sure to offer the

best solution of access control system solution! So, send your inquiry details in the below, click "Send" now!

Recommended by seller

You May Need

Complete Door Access Control Solution Provider













RFID Card

RFID Key fob

RFID Wristband







RFID Reader

Long Distance UHF Reader

Access Control Reader

WHY CHOOSE US?

Long History & High Reputation

Founded in 1999. Great Creativity Group dedicates in R&D, producing and sale of RFID products and Plastic Card. We own 12,000 square meters factory, 3000 square meters office and 8 branches so far.

Advanced Equipments & Ultimate Production Ability

2 Modern high standard production lines with monthly output 30,000,000pcs cards. Brand-new CTP machines and Germany Heidlberg offset printing machines. 10 sets of compounding machines.

Self R&D Customization

Our company offering management application project, equipment application, scheme and personalized RFID end product.

Strict Quality Control

Strict QC System from raw material to finished products.

We have passed certifiated ISO9001, SGS, ROHS, EN-71, BV etc.

We promoise all products will be examined strictly and
we ensure that the products we deliver to you with top quality.

Honers & Certificates

